# 395 HYDRAULIC EXCAVATOR



### **NEXT GENERATION EXCAVATORS**

Cat Next Generation Excavators offer you more choices than ever for your business.

- MORE MODEL OPTIONS
- + MORE STANDARD TECHNOLOGIES
- + MORE PRICE POINTS

Cat Next Generation Excavators give you new ways to get the most work done at the lowest cost so you can keep more of your hard-earned money.



# THE NEW CAT® 395

POWERS THROUGH DEMANDING WORK

More production. More durability. Less maintenance. With more swing torque and stick force and stronger structures than the model it replaces, the new Cat 395 Next Generation Excavator is a groundbreaking rock star. If you want to generate big-time results for your business, put the 395 Next Generation Excavator to work. It is *the* best choice in its size class.

## DO MORE WORK

### **QUICKLY AND EFFICIENTLY**

With more structural weight, the 395 can carry bigger buckets. With 10 percent more stick force and 10 percent more swing torque, the excavator will cut through tough material and load it faster than ever before. Cat Payload, offered exclusively from Caterpillar as standard equipment, will help you validate production in real time.





# HYDROSTATIC SWING: YOUR COMPETITIVE ADVANTAGE



### THE NEW DEDICATED HYDROSTATIC SWING CIRCUIT FROM CATERPILLAR GIVES YOU TWO PRIMARY BENEFITS: HIGH PRODUCTIVITY WITH LOWER OPERATING COSTS.

The exclusive hydrostatic swing circuit has a dedicated bi-directional swing pump, swing motors, charge pump, and charge accumulator. The swing pump supplies oil to the swing motor; the charge pump and charge accumulator prevent cavitation (air bubbles) and overheating. The circuit enables regenerating swing brake energy and independent management of cylinder oil flow, resulting in higher efficiency and smoother, more predictable performance when you multitask with the excavator.



### STANDARD TECHNOLOGIES:



### CAT PAYLOAD

Cat Payload technology delivers precise load targets with on-the-go weighing, which helps prevent over/underloading and maximizes efficiency. Automated tracking helps you manage production and lower costs. You can even take payload data with you. The monitor's USB port lets you download results from one shift all the way up to 30 days of work so you can monitor progress without an internet connection or VisionLink® subscription.



#### CAT GRADE WITH 2D

Cat Grade with 2D helps operators reach grade faster. Operators can cut and fill to exact specifications without overcutting. No grade checkers are needed, which makes the work area safer.

### **AVAILABLE OPTIONAL UPGRADES**

Cat Grade with Advanced 2D and Cat Grade with 3D increase productivity and expand grading capabilities.

Grade with Advanced 2D adds in-field design capabilities through an additional 254 mm (10-inch) high-resolution touchscreen monitor.

Grade with 3D adds GPS and GLONASS positioning for pinpoint accuracy. Plus, it's easier than ever to connect to 3D services like Trimble Connected Community or Virtual Reference Station with the excavator's built-in communication technology.

All Cat Grade systems are compatible with radios and base stations from Trimble, Topcon, and Leica. Already invested in a grade infrastructure? You can install grade systems from Trimble, Topcon, and Leica onto the machine.

### **GET MUSCLE WHERE IT MATTERS**

### FOR LONGER SERVICE LIFE



## NO MATTER HOW HARD THE WORK, THE 395 WILL CUT THROUGH AND DELIVER.

In fact, the boom, stick, and frame are up to two times stronger than those on the previous model – all to give you reliable performance for the life of your machine.

### **REINFORCED BOOM, STICK & FRAME**

- + INCREASED BOOM TOP AND BOTTOM PLATE THICKNESS
- + REDESIGNED BOOM NOSE BRACKET AND BAFFLE PLATE
- + INCREASED STICK SIDE, BOTTOM, AND BRACKET PLATE THICKNESS
- + INCREASED BASE FRAME AND COUNTERWEIGHT MOUNTING PLATE THICKNESS


#### **MORE REINFORCEMENTS**

Cylinder rods are upgraded for enhanced strength and have additional wear rings to reduce oil leaks. The car body has increased baffle plate thickness for longer service life. Track link has increased thickness and larger bolt joints for better bolt retention. Track rollers have a larger shaft diameter to prevent bending and oil leaks and increase the 395's loading capacity, which means more reliable production for you.

### **HOW BAFFLE PLATES HELP YOU**

Did you know baffle plates increase an excavator's strength-to-weight ratio? That's why Caterpillar incorporates the plates in high-stress areas like the boom, stick, and frame. More strength without adding significantly more weight means longer service life and faster, more efficient boom and stick response.





The 395's extended and synchronized service intervals, along with reduced hydraulic oil capacity, mean you'll be able to spend more time working and up to 20 percent less in maintenance costs than the previous model.

The excavator is auto lube ready with built-in mounting points; an available auto lube retrofit kit provides additional hardware to mount a grease pump and line guards — all to make the job of lubing safer, cleaner, and trouble free.

#### **KEY MAINTENANCE COST REDUCTIONS:**

- Fuel and engine oil filters accessible from the upper platform and synchronized to be changed at 1,000 hours.
- Advanced air intake filter with double the dust holding capacity of the previous air intake filter.
- New hydraulic oil filter with improved filtration and a 3,000 hour replacement interval – 50 percent longer than previous filter designs.
- New high-efficiency hydraulic fan with programmable automatic reverse function to keep cores free of debris.
- + S•0•S<sup>SM</sup> ports for quick extraction of fluid samples and more simplified maintenance.

### MAKE MANAGING EQUIPMENT EASIER

### WITH CAT EQUIPMENT MANAGEMENT

Cat Equipment Management telematics technology helps take the complexity out of managing your jobsites by gathering data generated by your equipment, materials, and people and serving it up to you in customizable formats.

### PRODUCT LINK™

Product Link collects data automatically and accurately from your assets — any type and any brand. Information such as location, hours, fuel usage, productivity, idle time, maintenance alerts, diagnostic codes, and machine health can be viewed online through web and mobile applications.

### △ VISIONLINK

Access information anytime, anywhere with VisionLink – and use it to make informed decisions that boost productivity, lower costs, simplify maintenance, and improve safety and security on your jobsite. With different subscription level options, your Cat dealer can help you configure exactly what you need to connect your fleet and manage your business without paying for extras you don't want. Subscriptions are available with cellular or satellite reporting (or both).



**Remote Services** is a suite of technologies that improve your jobsite efficiency.

Remote Troubleshoot allows your Cat dealer to perform diagnostic testing on your connected machine remotely, pinpointing potential issues while the machine is in operation. Remote Troubleshoot ensures the technician arrives with the correct parts and tools the first time, eliminating additional trips to save you time and money.

Remote Flash updates on-board software without a technician being present, potentially reducing update time by as much as 50 percent. You can initiate the update when convenient, increasing your overall operating efficiency.



The **Cat App** helps you manage your assets — at any time — right from your smartphone. You can see your fleet location, hours, and other information you need, get critical alerts for required maintenance, and even request service from your local Cat dealer.

# STAY COMFORTABLE WITH THE ALL-NEW CAB

Sites where excavators work are typically rugged and challenging. That's why it's important that the 395 cab protects the operator as much as possible from fatigue, stresses, sounds, and temperatures of the job.



# SOUND-SUPPRESSED CAB

The cab is sound suppressed and sealed. All controls are located in front of the operator. Getting to critical information and settings is easy with the touchscreen monitor. Shortcut keys make it even easier and include two for entertainment and heating and air conditioning. There is also a shortcut key for apps and functions that you can set.

## ALL-AROUND VISIBILITY

The windows give outstanding visibility to the work area. The polycarbonate roof hatch improves visibility above you. Dome and floor welcome lights automatically turn on when the door is opened. Rear and sideview cameras come standard, and a 360° Visibility feature that uses multiple cameras is also available to enhance jobsite safety.

## NEW SEAT AND JOYSTICK CONSOLE REDUCE FATIGUE

Comfort and efficiency of movement keep operators productive and alert all shift long. The new standard seat is wide and adjustable for operators of virtually any size. The Deluxe cab package includes a heated air suspension seat; the Premium seat is both heated and cooled. The tip-up console makes getting in and out of the seat easier than ever.

# CONNECTIVITY AND STORAGE

Convenience features include Bluetooth® integrated radio, USB ports for charging and phone connectivity, 12V DC outlets, and an AUX port. Cup and bottle holders are easy to reach, and storage spaces are located conveniently throughout the cab.





### **TOUCHSCREEN MONITOR**

Most machine settings can be controlled through the high-resolution touchscreen monitor. It offers 42 languages and is easy to reach from the seat — no twisting or turning.



### **NEW SMART MODE**

Smart mode, one of three power settings, automatically adjusts engine and hydraulic power for the highest fuel efficiency – less power for tasks such as swinging and more power for digging. Operators can set and store their power mode preference using Operator ID; owners can lock in the mode they want their operators to use to help manage fuel consumption.



### **CUSTOMIZABLE JOYSTICKS**

Joystick function can be customized through the monitor. Joystick pattern as well as response can be set to match operator preference.\* All preferences are saved with the operator ID and restored at login. Make moving the excavator much easier with Cat Stick Steer. Simply push a button and use one hand to travel and turn instead of both hands or feet on levers or pedals.


\*Not offered in all regions. Consult with your Cat dealer.



### **KEYLESS PUSH TO START**

The 395 uses a keyless push-button engine start. This adds security for the machine by using Operator ID codes to limit and track machine access.

Codes can be entered manually, via an optional Bluetooth key fob.



### **ENHANCE SAFETY**

### FOR YOU AND OTHERS

### **KEEP YOUR EXCAVATOR SECURE**

Use your PIN code on the monitor, the optional Bluetooth key fob to enable the push-button starting feature.

### **AVOID TRIPPING**


Serrated steps, anti-skid plating, and handrails help ensure you avoid slips and trips – a major contributor to workplace injuries.

### **AVOID TIPPING**

Standard Lift Assist quickly calculates the actual load you are lifting and compares it to the rated load the excavator is capable of handling. Visual and auditory alerts tell you if you are within safe working range or need to take immediate action to avoid tipping.

### **ILLUMINATE THE JOBSITE**

See all around the machine with the premium 360° lighting package. The 1800 lumen lights on the chassis, cab, boom, sides, and rear illuminate the jobsite for operators and ground personnel.















E-WALL SWING

E-WALL FORWARD

**E-WALL CAB PROTECTION** 

**E-WALL CEILING** 

**E-WALL FLOOR** 

### STANDARD 2D E-FENCE TECHNOLOGY

Whether you are using a bucket or a hammer, standard 2D E-fence automatically stops excavator motion using boundaries you set in the monitor for the entire working envelope — above, below, sides, and front. E-fence protects equipment from damage and reduces fines related to zoning or underground utility damage. Automatic boundaries even help prevent operator fatigue by reducing overswinging and overdigging.

# INCREASE YOUR PRODUCTIVITY AND PROFIT WITH CAT ATTACHMENTS

You can easily expand the performance of your machine by utilizing any of the variety of Cat attachments. Each Cat attachment is designed to fit the weight and horsepower of Cat excavators for improved performance, safety, and stability.

#### **BUCKETS**



### **HYDRAULIC HAMMERS**



#### PREVENT HAMMER **WEAR AND TEAR**

Protect your hammer from overworking. Auto hammer stop warns you after 15 seconds of continuous firing and then automatically shuts it off after 30 seconds all to prevent wear and tear on the attachment and excavator.

#### **QUICK COUPLERS**



**MULTI-PROCESSORS** 



### **SHEARS**





When you buy Cat equipment, you're getting so much more than the machine. You're also getting the support of a best-inclass dealer network backed by a range of flexible solutions, technology, tools, and more. It's all about support that's built around your success.

- Customer Value Agreements (CVA)
- · Cost-saving service and repair options
- · Quality parts and precision components
- · Financing solutions
- · Rental and used equipment

### **ATTACHMENT TRACKING MADE EASY**

The Cat PL161 Attachment Locator is a Bluetooth device that makes finding your attachments and other gear quick and easy. The excavator's on-board Bluetooth reader or the Cat app on your phone will locate the device automatically.



Save more time and energy with the available work tool recognition feature. A simple shake of the attached tool confirms its identity: it also ensures all the attachment settings are correct so you can get to work quickly and efficiently.

### **TECHNICAL SPECIFICATIONS**

See cat.com for complete specifications.

El	NGINE		
Engine Model	Cat C18		
Engine Power – ISO 9249	404 kW	542 hp	
Engine Power – ISO 14396	405 kW	543 hp	
Bore	145 mm	6 in	
Stroke	183 mm	7 in	
Displacement	18.1 L	1,105 in <sup>3</sup>	

ISO 9249 is net power available at the flywheel when the engine is equipped with fan, air cleaner, muffler, and alternator with engine speed at 1,900 rpm.

HYDRAULIC SYSTEM		
Main System – Maximum Flow – Implement	1064 L/min (x2 pumps)	281 gal/min (x2 pumps)
Maximum Pressure – Equipment – Implement	37 000 kPa	5,366 psi
Maximum Pressure – Travel	35 000 kPa	5,076 psi
Maximum Pressure – Swing	31 000 kPa	4,496 psi

	SWING MECHANISM	
Swing Speed	(	6.3 rpm
Maximum Swing Torque	362 kN⋅m	267,333 lbf-ft

WEIGHTS		
Operating Weight	94 100 kg	207,400 lb
Mass boom, M2.92JC (9'7") stick, SDV 6.5 m³ (8.5 yd³) bucket, 650 mm (26")  double grouper shops, counterweight with removed devices.		

SERVICE REFILL CAPACITIES			
Fuel Tank	1220 L	322 gal	
Cooling System	71 L	19 gal	
Engine Oil (with filter)	67 L	18 gal	
Swing Drive	24 L	6 gal	
Final Drive (each)	20 L	5 gal	
Hydraulic System (including tank)	740 L	196 gal	
Hydraulic Tank (including suction pipe)	372 L	98 gal	

DIMENSIONS			
Boom	Mass 7.5 m (23'9")		
Stick	Mass 2.92 m (9'7")		
Bucket	SDV 6.5 m³ (8.5 yd³)		
Shipping Height (top of cab)	3670 mm	12'	
Handrail Height	3750 mm	12'4"	
Shipping Length (boom, stick, bucket installed)	13 980 mm	45'10"	
Tail Swing Radius	4840 mm	15'11"	
Counterweight Clearance	1640 mm	5'5"	
Ground Clearance	830 mm	2'9"	
Track Length	6350 mm	20'10"	
Track Length to Center of Rollers	5120 mm	16'10"	
Track Gauge – Extended	3510 mm	11'6"	
Track Gauge – Retracted	2750 mm	9'	
Transport Width – Extended – 650 mm (26") Shoes – Without Steps	4450 mm	14'7"	
Transport Width – Retracted – 650 mm (26") Shoes – Without Steps	3690 mm	12'1"	

WORKING RANGES	AND FORCES	
Boom	Mass 7.5 m (23'9")	
Stick	Mass 2.92 m (9'7")	
Bucket	SDV 6.5 m³ (8.5 yd³)	
Maximum Digging Depth	7190 mm	23'7"
Maximum Reach at Ground Level	12 260 mm	40'3"
Maximum Cutting Height	12 370 mm	40'7"
Maximum Loading Height	7960 mm	26'1"
Minimum Loading Height	3660 mm	12'
Maximum Depth Cut for 2440 mm (8'0") Level Bottom	7050 mm	23'2"
Maximum Vertical Wall Digging Depth	4580 mm	15'
Bucket Digging Force (ISO)	497 kN	111,820 lbf
Stick Digging Force (ISO)	394 kN	88,570 lbf

### **STANDARD & OPTIONAL EQUIPMENT**

Standard and optional equipment may vary. Consult your Cat dealer for details.

CAB	STANDARD	OPTIONAL
High-resolution 203 mm (8") LCD touchscreen monitor	•	
High-resolution 254 mm (10") LCD touchscreen monitor		•
Heated seat with air-adjustable suspension (Deluxe only)	•	
Heated and cooled seat with automatic adjustable suspension (Premium only)	•	
Cat Stick Steer		•
ENGINE	STANDARD	OPTIONAL
Cold start block heaters		•
Three selectable modes: Power, Smart, Eco	•	
Automatic engine speed control	•	
Up to 4500 m (14,764 ft) altitude capability	•	
52°C (126°F) high-ambient cooling capacity	•	
-18°C (-0.4°F) cold start capability	•	
Hydraulic reverse fan	•	
Double element air filter with integrated precleaner	•	
Remote disable	•	
Biodiesel capability up to B20	•	
HYDRAULIC SYSTEM	STANDARD	OPTIONAL
Boom and stick regeneration circuit	•	01 1101111
Electronic main control valve	•	
Dedicated closed loop swing circuit	•	
Automatic hydraulic oil warm up	•	
Automatic swing parking brake	•	
High performance hydraulic return filter	•	
Two speed travel	•	
Bio hydraulic oil capability	•	
Advanced tool control		•
Medium-pressure auxiliary circuit		•
Quick coupler circuit		•
UNDERCARRIAGE AND STRUCTURES	STANDARD	OPTIONAL
Long variable gauge undercarriage	•	
Towing eye on base frame	•	
Standard counterweight	•	
Counterweight with removal device		•
650 mm (26") HD double grouser track shoes		•
750 mm (30") HD double grouser track shoes		•
900 mm (35") HD double grouser track shoes		•
ELECTRICAL SYSTEM	STANDARD	OPTIONAL
Maintenance-free 1,400 CCA batteries (×2)	•	
Centralized electrical disconnect switch	•	
Chassis light	•	

BOOMS AND STICKS	STANDARD	OPTIONAL
7.25 m (23'9") Mass boom		•
8.4 m (27'7") GP boom		•
2.92 m (9'7") Mass stick		•
3.4 m (11'2") Mass stick		•
3.4 m (11'2") GP stick		•
CAT TECHNOLOGY	STANDARD	OPTIONAL
Cat Product Link	•	
Cat Grade with 2D	•	
Cat Grade with Advanced 2D		•
Cat Grade with 3D		•
Cat Payload	•	
E-Fence	•	
Lift Assist	•	
Remote Services capability	•	
SERVICE AND MAINTENANCE	STANDARD	OPTIONAL
Auto lube ready	•	
Grouped location of engine oil and fuel filters	•	
Scheduled Oil Sampling (S•O•S) ports	•	
QuickEvac™ maintenance ready		•
Electric refueling pump with auto shutoff		•
SAFETY AND SECURITY	STANDARD	OPTIONAL
Caterpillar One Key security system	•	
Lockable external tool/storage box	•	
Lockable door, fuel, and hydraulic tank locks	•	
Lockable fuel drain compartment	•	
Service platforms with anti-skid plate	•	
RH handrail and hand hold	•	
Mirror package	•	
Signaling/warning horn	•	
Ground-level secondary engine shutoff switch	•	
Rearview and right-hand-sideview cameras		•
360° visibility		•

 $For more \ complete \ information \ on \ Cat \ products, dealer \ services \ and \ industry \ solutions, \ visit \ us \ on \ the \ web \ at \ www.cat.com.$ 

VisionLink is a trademark of Trimble Navigation Limited, registered in the United States and in other countries.

Materials and specifications are subject to change without notice. Featured machines in photos may include additional equipment. See your Cat dealer for available options.

©2021 Caterpillar. All Rights Reserved. CAT, CATERPILLAR, LET'S DO THE WORK, their respective logos, Product Link, S•0•S, "Caterpillar Corporate Yellow", the "Power Edge" and Cat "Modern Hex" trade dress as well as corporate and product identity used herein, are trademarks of Caterpillar and may not be used without permission.

AEXQ2936-01 Replaces: AEXQ2936-00 Build Number: 07B (Afr-ME, CIS, Korea, India, Indonesia, S Am, Pacific Island, SE Asia, Turkey)

